

GOVERNMENT OF KARNATAKA

DEPARTMENT OF HEALTH & FAMILY WELFARE

COVID-19

MEDIA BULLETIN

DATE: 20.01.2023

The first case of Corona Virus infection, which has caused a pandemic resulting in catastrophic health implications and human miseries throughout the globe, was detected in state on 08.03.2020. It was a case of international traveler returning to Bengaluru Urban.

A robust surveillance system with elaborate contingency plan is in place for limiting the spread of the disease.

In the fight against COVID-19 pandemic an effective intervention in the form of COVID vaccination has been implemented in Karnataka since January 16th 2021 as per Government of India operational guidelines.

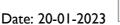
The state is addressing the ongoing challenge of COVID 19 through the 5 pillars of Management i.e., "Test- Track- Treat- Vaccinate and Adherence to COVID Appropriate Behaviour".

1	Today's Discharges	15
2	Total Discharges	4032204
3	Today's Tests Conducted	10956
4	Total Tests Conducted	69927055
5	New Cases Reported Today (19.01.2023, 00:00 to 23:59)	29
6	Total Active Cases	130
7	Today's Deaths Reported	0
8	Total Covid Deaths	40267
9	Total Positive Cases	4072643
10	Positivity Rate for the day (19.01.2023, 00:00 to 23:59)	0.26%
11	Weekly Total Positivity Rate [#]	0.32%
12	Case Fatality Rate (CFR) for the day (19.01.2023, 00:00 to 23:59)	0.00
13	Weekly Case Fatality Rate [#]	0.84%

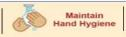
From 14-01-2023 to 20-01-2023

		CUMULATIVE						
SI. No	Intl Airport	No of Intl flights	No of passengers	Passenger tested	Result Recived	Positive Reports	Positive (Jan - 2023)	Positive since 2020
1	Bengaluru	28	4694	122	127	0	11	3609
2	Managaluru	6	851	18	10	0	0	678

	Particulars	Cumulative
Α	Total Passengers screened at Air ports	2240223
В	Total Passengers tested at Airports	70106









Source: CoWIN Portal district wise report										
	Day 734 (till 3:30 PM)	Cumulative (16.01.2021 to 20.01.2023								
Achievement of HCW 1st dose	0	766611								
Achievement of HCW 2nd dose	21	766963								
Achievement of HCW Precaution Dose	600	537003								
Achievement of FLW 1st dose	3	946362								
Achievement of FLW 2nd dose	35	949432								
Achievement of FLW Precaution Dose	641	602149								
Achievement of 12-14 years 1st dose	3	2324964								
Achievement of 12-14 years 2nd dose	3	2150240								
Achievement of 15-17 years 1st dose	98	2815884								
Achievement of 15-17 years 2nd dose	125	2716954								
Achievement of 18-44 years 1st dose	384	29390392								
Achievement of 18-44 years 2nd dose	1449	29547663								
Achievement of 44-59yrs 1st dose	65	11600055								
Achievement of 44-59yrs 2nd dose	316	11771263								
Achievement of above 60 years 1st dose	34	7320910								
Achievement of above 60 years 2nd dose	180	7448114								
Achievement of 18+ years Precaution Dose	42722	6144922								
Achievement of 60+ years Precaution Dose	5103	3641538								
Achievement of > 45 years 1st dose	99	18920965								
Achievement of > 45 years 2nd dose	496	19219377								
Total 1st dose administered	587	55165178								
Total 2nd dose administered	2129	55350629								
Total Precaution Doses administered	49066	10925612								
Total Achievement	51782	121441419								
Severe AEFIs	0	2								
Serious AEFIs	0	23								

LABORATORY DATA

Test done det	ails -19-01-2023
---------------	------------------


Date	Rapid Antigen Detection Test	RT PCR & Other methods	Total Test		
Today	3873	7083	10956		
Cumulative Total (For 2023 till today)	67287	129220	196507		
Cumulative Total (For 2022)	3165442	9977684	13143126		
Cumulative Total (For year 2021)	6954678	35436679	42391357		
Cumulative Total (for year 2020)	3726803	10469262	14196065		
Cumulative Total (Tilldate)	13914210	56012845	69927055		

	Genome Sequencing COVID -19 Variants identified till date.										
SI.		March 20	21- Dec-2021	Jan-2022	2- Oct-2022	Nove & [December -2022	Grand Total			
No.	VoC/VoI	VOC reported	% contribution	VOC reported	% contributio	VOC reported	% contribution	VOC reported	% contribution		
1	Alpha	156	3.50%	-	-	-		156	0.80%		
2	Beta	8	0.20%	-	-	-		8	0.04%		
3	Delta & its Sublineages	4027	90.70%	599	4.20%	0	0.00%	4626	23.94%		
4	Others (ETA/kappa/ pango)	184	4.10%	683	4.80%	278	37.30%	1145	5.92%		
5	Omicron of Which	66	1.50%	12852	90.90%	467	62.60%	13385	69.28%		
5a	BA 1.1.529	62	93.90.%	1808	14.00%	1	0.21%	1871	13.97%		
5b	BA1	4	6.10%	132	1.00%	0	0.00%	136	1.00%		
5c	BA2	-		9681	75.30%	223	47.70%	9904	73.90%		
5d	BA3	-	-	19	0.14%	0	0.00%	19	0.14%		
5e	BA4	-	-	102	0.79%	0	0.00%	102	0.76%		
5F	BA5	-	-	1110	8.60%	22	4.71%	1132	8.45%		
	(i) XBB					221	47.30%	221	1.65%		
	Total	4441		14134		745		19320			

^{*}Data received from SSU.









Programmatic Updates

Mental Health Counselling Data (held on 19.01.2023)

No of patients counselled	Cumulative No of patients counselled
23	2807525

1	Karnataka has operationalised State Control Room & District Control Room for real time monitoring, address
	COWIN portal issues, AEFI queries and media scanning.
02	"Corona Watch" Mobile AP-P- can be downloaded from https://covid19.karnataka.gov.inln this app you can see
	the spots visited by Positive Patients up to 14 days Prior to testing Positive. Also, it shows the nearest First
	Respondent Hospitals and Helpline numbers.
03	During the COVID-19 lockdown period, for assisting public on fever, cold, cough & respiratory Problems
	a unique helpline Number 14410 called "Apthamitra" has been started by Government of Karnataka. 210 lines
	have been reserved for receiving calls of COVID-19.
04	To know the Result of the Covid test using SRF ID, please followthe link-
	https://www.covidwar.karnataka.gov.in/service1

Appeal to Public: Any individual who has been in personal contact with COVID-19 infected person must remain in Home Isolation irrespective of having any symptoms or not. Also, should self-notify if symptomatic to nearest Government Hospital or free call "Aptamitra" Helpline 14410. Follow COVID appropriate behavior such as maintain personal hygiene, wear mask covering both nose and mouth, use tissue paper/handkerchief while coughing or sneezing, frequently wash hands with soap and water or use hand sanitizer, maintain social distance and avoid attending mass social gatherings etc.,

All the Guidelines and Advisories are available at State Health and Family Welfare Department Website:

https://karunadu.karnataka.gov.in/hfw/kannada/Pages/covid-19.aspx

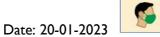
Govt. of Karnataka Official COVID-19 Information Website:

http://covid19.karnataka.gov.in

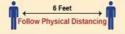
Date: 20-01-2023

COVID-19 Vaccination Program Information:

	District wise COVID-19 vaccination coverage Cumulative till 20.01.2023, 3:30 PM (Source: District wise coverage in CoWIN Portal)																				
		731717			Cı	umulat	ive till							overage	n CoWI						
	District	Achievem	ent Health C	are Worker	Achieven	ent Front Li	ne Worker		ent of 12-14 ears		ent of 15-17 ars		ent of 18-44 ars	Achievement	of 45+ years	Achievement of 18+ years	Achievement of 60+ years		Total Ac	hievement	
l.No.		1st Dose	2nd Dose	Precaution Dose	1st Dose	2nd Dose	Precaution Dose	1st Dose	2nd Dose	1st Dose	2nd Dose	1st Dose	2nd Dose	1st Dose	2nd Dose	Precaution Dose	Precaution Dose	1st Dose	2nd Dose	Precaution Dose	Total Doses Administered
1	BBMP	210413	207235	98043	382031	373627	142949	297322	254217	361486	354792	5756345	5664742	2677717	2643619	767703	397312	9685314	9498232	1406007	20589553
2	Belagavi	44527	44845	38091	69153	69209	55945	188091	177662	232782	227581	2093043	2141518	1438625	1477718	371519	289138	4066221	4138533	754693	8959447
3	Mysore	40375	40872	26707	36040	36584	21397	109409	108266	135333	134856	1388905	1408324	1035439	1055590	465797	210017	2745501	2784492	723918	6253911
4	Bellary	22180	22584	20020	21523	21520	14523	126598	119997	157171	151475	1304691	1324528	749130	770221	373096	139224	2381293	2410325	546863	5338481
5	Tumkur	22970	23064	19813	20664	21963	14452	90168	81739	100661	96951	1077343	1077952	914874	927840	172048	111574	2226680	2229509	317887	4774076
6	Kalaburgi	23724	24005	13924	25976	26073	17177	120383	105082	151090	129128	1159360	1183380	658550	685738	124253	74444	2139083	2153406	229798	4522287
7	Vijayapura	16706	16989	12488	27565	27573	23833	100525	98473	118089	106921	1036473	1015611	640332	645022	234645	122636	1939690	1910589	393602	4243881
н	Dakshina Kannada	50264	48855	29977	14149	14561	12182	71765	67971	96006	95078	946246	954878	707627	712574	102062	87412	1886057	1893917	231633	4011607
9	Dharwad	22160	22253	19655	18317	18850	19981	74375	64792	84028	79557	902794	907250	567506	582521	176855	92833	1669180	1675223	309324	3653727
10	Hassan	17500	17787	14214	18296	18898	13794	51464	49004	60605	58090	734256	741466	610315	623284	226208	184902	1492436	1508529	439118	3440083
11	Mandya	15343	15590	14075	14442	15038	13612	54427	51484	60344	59909	691581	715228	633291	653045	240335	186219	1469428	1510294	454241	3433963
12	Bagalkot	18111	18316	13462	26215	26178	13629	81910	71988	93031	88576	840993	836066	538095	543652	106074	87124	1598355	1584776	220289	3403420
13	Raichur	14963	15295	13354	11493	11948	12140	86775	82066	82595	81068	874004	881704	465370	475323	192043	76565	1535200	1547404	294102	3376706
14	Bangalore Urban	35048	34243	20791	28906	30709	28934	56462	50752	62348	61433	949898	928976	388603	377475	212225	65284	1521265	1483588	327234	3332087
15	Chitradurga	13632	14281	14872	30003	29675	33285	60740	54835	75407	73272	700934	706765	541213	549419	153864	132855	1421929	1428247	334876	3185052
16	Shimoga	23171	22797	13744	18196	18050	9299	58274	49861	72263	69943	735815	730023	555611	562544	131544	74608	1463330	1453218	229195	3145743
17	Davanagere	15957	15941	11694	15942	16325	8372	54102	53396	79821	79129	697327	705287	519602	532539	192359	102229	1382751	1402617	314654	3100022
18	Bidar	13603	13864	11541	22583	22947	16830	73134	67095	87232	85177	739581	763971	487440	510240	101895	77865	1423573	1463294	208131	3094998
19	Kolar	14830	15156	13706	17451	18126	19177	55059	51969	76041	72651	721587	749869	452169	470890	194071	129475	1337137	1378661	356429	3072227
20	Haveri	9738	9896	8690	9052	9504	8396	59515	59135	76737	73329	727742	729951	460319	471129	117589	75985	1343103	1352944	210660	2906707
21	Koppal	10231	10363	11056	12268	12634	12473	67181	66478	84049	82472	626428	620578	355371	366396	200298	88450	1155528	1158921	312277	2626726
22	Uttar Kannada	15452	15546	13325	11067	11391	9313	44645	44058	57304	56262	575194	578188	472851	482317	127460	95106	1176513	1187762	245204	2609479
23	Udupi	24295	24329	18895	7315	7576	6877	35901	35876	49362	48958	510619	506841	463463	463235	135565	145736	1090955	1086815	307073	2484843
24	Chikkaballapur	9716	9920	9002	10770	11066	8835	44788	43144	59063	58221	546774	546580	417635	425393	188997	93814	1088746	1094324	300648	2483718
25	Yadgir	6254	6430	6414	17768	17814	12727	63198	52338	63322	58142	529601	547768	290150	306061	179312	59331	970293	988553	257784	2216630
26	Ramanagara	9262	9592	9095	12907	13419	13442	34080	31281	40086	38837	450432	462886	357887	365678	134559	120169	904654	921693	277265	2103612
27	Bangalore Rural	11353	11617	9998	17598	18582	15900	39917	37789	41383	40050	512976	552381	297340	297793	143029	51225	920567	958212	220152	2098931
28	Chikamagalur	10132	10313	8351	7874	8245	4882	33889	33572	42414	42211	423047	435082	379077	383946	123479	74868	896433	913369	211580	2021382
29	Gadag	10369	10521	9163	8980	9233	7028	41930	38755	59185	57720	487401	480919	313452	317788	82598	61797	921317	914936	160586	1996839
30	Chamarajanagar	7991	8110	7086	7016	7221	6400	30428	28833	32327	31756	427957	419788	351591	357649	111072	92262	857310	853357	216820	1927487
31	Kodagu	6341	6354	5757	4802	4893	4365	18509	18332	24319	23409	221045	229163	180320	182738	62368	41079	455336	464889	113569	1033794
	Total	766611	766963	537003	946362	949432	602149	2324964	2150240	2815884	2716954	29390392	29547663	18920965	19219377	6144922	3641538	55165178	55350629	10925612	121441419







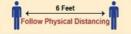




	Districtwise Abstract of COVID-19									
SI. No	District Name	Today's Positives	Total Positives	Today's Discharges	Total Discharges	Total Active Cases	Today's Reported Covid Deaths	Total Covid Deaths	Death due to Non-Covid reasons	
1	Bagalakote	0	41209	0	40840	0	0	369	0	
2	Ballari	1	117395	0	115605	1	0	1787	2	
3	Belagavi	0	101831	2	100822	1	0	1006	2	
4	Bengaluru Rural	1	80378	0	79464	2	0	912	0	
5	Bengaluru urban	16	1877257	10	1860167	99	0	16990	1	
6	Bidar	0	30055	0	29631	0	0	420	4	
7	Chamarajanagara	0	44381	0	43841	1	0	528	11	
8	Chikkaballapura	1	56174	0	55710	1	0	462	1	
9	Chikkamagaluru	0	58083	0	57676	0	0	407	0	
10	Chitradurga	0	46601	0	46359	0	0	242	0	
11	Dakshina Kannada	0	137194	0	135332	0	0	1852	10	
12	Davanagere	0	58178	0	57550	0	0	628	0	
13	Dharwada	0	86393	0	84977	0	0	1409	7	
14	Gadag	0	30698	0	30359	0	0	339	0	
15	Hassana	1	145829	0	144517	1	0	1309	2	
16	Haveri	0	27228	0	26554	0	0	674	0	
17	Kalaburagi	0	77653	0	76762	76762 0		891	0	
18	Kodagu	2	50867	1	50510	2	0	354	1	
19	Kolara	0	64215	0	63542	6	0	667	0	
20	Koppala	1	41590	1	41044	1	0	545	0	
21	Mandya	1	102453	1	101740	1	0	712	0	
22	Mysuru	2	233994	0	231417	4	0	2573	0	
23	Raichuru	0	46325	0	45955	1	0	369	0	
24	Ramanagara	2	31326	0	30975	2	0	349	0	
25	Shivamogga	1	84668	0	83516	6	0	1145	1	
26	Tumakuru	0	160877	0	159653	1	0	1223	0	
27	Udupi	0	96456	0	95906	0	0	550	0	
28	Uttara Kannada	0	72042	0	71223	0	0	819	0	
29	Vijayapura	0	41232	0	40710	0	0	522	0	
30	Yadagiri	0	30025	0	29814	0	0	211	0	
31	Others*	0	36	0	33	0	0	3	0	
	Total	29	4072643	15	4032204	130	0	40267	42	











Annexure – I

			Today's Discharges
Sl.No	District Name	Total	Patient Number*
1	Bagalakote	0	0
2	Ballari	0	0
3	Belagavi	2	4128885 4128901
4	Bengaluru Rural	0	0
5	Bengaluru Urban	10	4128896 4128905 4128915 4128923 4128925 4128927 4128924 4128900 4128913 4128919
6	Bidar	0	0
7	Chamarajanagara	0	0
8	Chikkaballapura	0	0
9	Chikkamagaluru	0	0
10	Chitradurga	0	0
11	DakshinaKannada	0	0
12	Davanagere	0	0
13	Dharwada	0	0
14	Gadag	0	0
15	Hassana	0	0
16	Haveri	0	0
17	Kalaburagi	0	0
18	Kodagu	1	4128908
19	Kolara	0	0
20	Koppala	1	4128920
21	Mandya	1	4128940
22	Mysuru	0	0
23	Raichuru	0	0
24	Ramanagara	0	0
25	Shivamogga	0	0
26	Tumakuru	0	0
27	Udupi	0	0
28	Uttara Kannada	0	0
29	Vijayapura	0	0
30	Yadagiri	0	0
	Total	15	

^{*} Patient numbers are State P Code

Annexure – 2

No COVID-19 Death reported today.

